

NAME HERITAGE

SUBCLASS









Maneuver







**ACTIVE WEAPONS** 

**PRONOUNS** 



Deceive



**DAMAGE & HEALTH** 

Add your current level to your damage thresholds.















Spend a Hope to use an experience or help an ally.



Make a Scene: Spend 3 Hope to temporarily Distract a target within Close range, giving them a -2 penalty to their Difficulty.





00000000 HANDFULS



**CLASS FEATURE** 

## **RALLY**

Once per session, describe how you rally the party and give yourself and each of your allies a Rally Die. At level 1, your Rally Die is a **d6**. A PC can spend their Rally Die to roll it, adding the result to their action roll, reaction roll, damage roll, or to clear a number of Stress equal to the result. At the end of each session, clear all unspent Rally Dice.

At level 5, your Rally Die increases to a d8.

## PROFICIENCY ( ) ( ) ( ) **PRIMARY** NAME DAMAGE DICE & TYPE **TRAIT & RANGE** FEATURE **SECONDARY** NAME **TRAIT & RANGE DAMAGE DICE & TYPE** FEATURE **ACTIVE ARMOR** BASE THRESHOLDS BASE SCORE NAME FEATURE

	INVENTOR	Y		
INVENTORY WEAPON		00	PRIMARY	SECONDAR
	•		**************************************	
NAME	TRAIT & RANGE		DAMAGE	DICE & TYPE
FEATURE				
INVENTORY WEAPON		(m) (m)	PRIMARY	SECONDAR
			0 9 9 9	
NAME	TRAIT & RANGE		DAMAGE	DICE & TYPE
FEATURE				



0 Agility, −1 Strength, +1 Finesse, 0 Instinct, +2 Presence, +1 Knowledge

#### SUGGESTED PRIMARY WEAPON

Rapier - Presence Melee - d8 phy - One-Handed **Quick:** When you make an attack, you can mark a Stress to target another creature within range.

#### SUGGESTED SECONDARY WEAPON

Small Dagger - Finesse Melee - d8 phy - One-Handed **Paired:** +2 to primary weapon damage to targets within Melee range

#### SUGGESTED ARMOR

Gambeson Armor - Thresholds 5/11 - Score 3 **Flexible:** +1 to Evasion

#### **INVENTORY**

#### TAKE:

a torch, 50 feet of rope, basic supplies, and a handful of gold

#### THEN CHOOSE BETWEEN:

a Minor Health Potion **OR** a Minor Stamina Potion

#### AND EITHER:

a romance novel **OR** a letter never opened

## THEN DECIDE WHAT YOU CARRY YOUR SPELLS IN:

songbook, journal, etc.

#### **CHARACTER DESCRIPTION**

Choose one (or more) from each line, or write your own description.

**Clothes that are:** extravagant, fancy, loud, oversized, ragged, sleek, wild

**Eyes like:** carnations, earth, endless ocean, fire, ivy, lilacs, night, seafoam, winter

**Body that's:** broad, carved, curvy, lanky, rotund, short, stocky, tall, thin, tiny, toned

**Skin the color of:** ashes, clover, falling snow, fine sand, obsidian, rose, sapphire, wisteria

Attitude like: a barkeep, a magician, a ringmaster, a rock star, a swashbuckler

## **BACKGROUND QUESTIONS**

Answer any of the following background questions. You can also create your own questions.

Who from your community taught you to have such confidence in yourself?

You were in love once. Who did you adore, and how did they hurt you?

You've always looked up to another bard. Who are they, and why do you idolize them?

Then work with the GM to generate two starting Experiences for your character.

#### **CONNECTIONS**

Ask your fellow players one of the following questions for their character to answer, or create your own questions.

What made you realize we were going to be such good friends?

What do I do that annoys you?

Why do you grab my hand at night?

## TIER 2: LEVELS 2-4

At level 2, gain an additional Experience at +2 and gain a +1 bonus to your Proficiency.

Choose two options from the list below and mark them.

Gain a +1 bonus to two unmarked character
 traits and mark them.

Permanently gain one Hit Point slot.

Permanently gain one Stress slot.

Permanently gain a +1 bonus to two Experiences.

Choose an additional domain card of your level or lower from a domain you have access to (up to level 4).

Permanently gain a +1 bonus to your Evasion.

Update your level and adjust your damage thresholds accordingly. Take an additional domain card of your level or lower from a domain you have access to.

Daggerheart © Darrington Press 2025

## TIER 3: LEVELS 5-7

At level 5, gain an additional Experience at +2 and clear all marks on character traits. Then gain a +1 bonus to your Proficiency.

Choose two options from the list below or any from the previous tier and mark them.

	Gain a +1 bonus to two unmarked character traits and mark them.
--	---

Permanently gain one Hit Point slot.

Permanently gain one Stress slot.

Permanently gain a +1 bonus to two Experiences.

Choose an additional domain card of your level or lower from a domain you have access to (up to level 7).

Permanently gain a +1 bonus to your Evasion.

Take an upgraded subclass card. Then cross out the multiclass option for this tier.

Increase your Proficiency by +1.

Multiclass: Choose an additional class for your character, then cross out an unused "Take an upgraded subclass card" and the other multiclass option on this sheet.

Update your level and adjust your damage thresholds accordingly. Take an additional domain card of your level or lower from a domain you have access to.

## **TIER 4:** LEVELS 8-10

At level 8, gain an additional Experience at +2 and clear all marks on character traits. Then gain a +1 bonus to your Proficiency.

Choose two options from the list below or any from the previous tier and mark them.

Gain a +1 bonus to two unmarked character traits and mark them.

Permanently gain one Hit Point slot.

Permanently gain one Stress slot.

 , ,
Permanently gain a +1 bonus to two Experiences.

Choose an additional domain card of your level or lower from a domain you have

Permanently gain a +1 bonus to your Evasion.

Take an upgraded subclass card. Then cross out the multiclass option for this tier.

Increase your Proficiency by +1.

Multiclass: Choose an additional class for your character, then cross out an unused "Take an upgraded subclass card" and the other multiclass option on this sheet.



NAME **PRONOUNS** 

SUBCLASS HERITAGE









Maneuver



Grapple







Deceive

Recall Analyze Comprehend

## **DAMAGE & HEALTH**

Add your current level to your damage thresholds.



**MAJOR** DAMAGE Mark 2 HP



Mark 3 HP







Spend a Hope to use an experience or help an ally.



 $\textbf{\textit{Evolution:} Spend 3 Hope} \ to \ transform \ into \ Beast form \ without$ marking a Stress. When you do, choose one trait to raise by +1 until you drop out of that Beastform.



## **GOLD**

00000000 HANDFULS





#### **CLASS FEATURE**

#### **BEASTFORM**

Mark a Stress to magically transform into a creature of your tier or lower from the Beastform list. You can drop out of this form at any time. While transformed, you can't use weapons or cast spells from domain cards, but you can still use other features or abilities you have access to. Spells you cast before you transform stay active and last for their normal duration, and you can talk and communicate as normal. Additionally, you gain the Beastform's features, add their Evasion bonus to your Evasion, and use the trait specified in their statistics for your attack. While you're in a Beastform, your armor becomes part of your body and you mark Armor Slots as usual; when you drop out of a Beastform, those marked Armor Slots remain marked. If you mark your last Hit Point, you automatically drop out of this form.

## **WILDTOUCH**

You can perform harmless, subtle effects that involve nature—such as causing a flower to rapidly grow, summoning a slight gust of wind, or starting a campfire-at will.

	ACTIVE WEAPONS		
	PROFICIENCY  PROFICIENCY		
PRIMARY			
		:	
NAME	TRAIT & RANGE	DAM	AGE DICE & TYPE
FEATURE			
SECONDARY			
		:	
NAME	TRAIT & RANGE	DAM	AGE DICE & TYPE
FEATURE			
	ACTIVE ARMOR		
	AGTIVE ARMOR		
NAME	BASE THRESHOL	LDS	BASE SCORE
FEATURE			
	INVENTORY		

<u></u>	☐ PRIMARY	SECONDAR
<u></u>	PRIMARY	SECONDAR
T & RANGE	DAMAGE	DICE & TYPE
	:	
<b>~</b>	PRIMARY	SECONDAR
ĺ	T & RANGE	



## TIER 1

#### **AGILE SCOUT**

(Fox, Mouse, Weasel, etc.)

Agility +1 | Evasion +2 Melee Agility d4 phy

Gain advantage on: deceive, locate, sneak

**Agile:** Your movement is silent, and you can **spend a Hope** to move up to Far range without rolling.

**Fragile:** When you take Major or greater damage, you drop out of Beastform.

#### **■** HOUSEHOLD FRIEND

(Cat, Dog, Rabbit, etc.) Instinct +1 | Evasion +2 Melee Instinct d6 phy

Gain advantage on: climb, locate, protect

**Companion:** When you Help an Ally, you can roll a **d8** as your advantage die.

*Fragile:* When you take Major or greater damage, you drop out of Beastform.

#### **■ NIMBLE GRAZER**

(Deer, Gazelle, Goat, etc.)

Agility +1 | Evasion +3 Melee Agility d6 phy

Gain advantage on: leap, sneak, sprint

Elusive Prey: When an attack roll against you would succeed, you can mark a Stress and roll a d4. Add the result to your Evasion against this attack.

**Fragile:** When you take Major or greater damage, you drop out of Beastform.

#### **■ PACK PREDATOR**

(Coyote, Hyena, Wolf, etc.)

Strength +2 | Evasion +1 Melee Strength d8+2 phy

Gain advantage on: attack, sprint, track

**Hobbling Strike:** When you succeed on an attack against a target within Melee range, you can **mark a Stress** to make the target temporarily *Vulnerable*.

**Pack Hunting:** When you succeed on an attack against the same target as an ally who acts immediately before you, add a **d8** to your damage roll.

## **AQUATIC SCOUT**

(Eel, Fish, Octopus, etc.)

Agility +1 | Evasion +2 Melee Agility d4 phy

Gain advantage on: navigate, sneak, swim

**Aquatic:** You can breathe and move naturally underwater.

**Fragile:** When you take Major or greater damage, you drop out of Beastform.

#### STALKING ARACHNID

(Tarantula, Wolf Spider, etc.)

Finesse +1  $\mid$  Evasion +2 Melee Finesse d6+1 phy

Gain advantage on: attack, climb, sneak

**Venomous Bite:** When you succeed on an attack against a target within Melee range, the target becomes temporarily *Poisoned*. A *Poisoned* creature takes **1d10** direct physical damage each time they act.

**Webslinger:** You can create a strong web material useful for both adventuring and battle. The web is resilient enough to support one creature. You can temporarily *Restrain* a target within Close range by succeeding on a Finesse Roll against them.

## TIER 2

## **■** ARMORED SENTRY

(Armadillo, Pangolin, Turtle, etc.)

Strength +1 | Evasion +1 Melee Strength d8+2 phy

Gain advantage on: dig, locate, protect

Armored Shell: Your hardened exterior gives you resistance to physical damage. Additionally, mark an Armor Slot to retract into your shell. While in your shell, physical damage is reduced by a number equal to your Armor Score (after applying resistance), but you can't perform other actions without leaving this form.

Cannonball: Mark a Stress to allow an ally to throw or launch you at an adversary. To do so, the ally makes an attack roll using Agility or Strength (their choice) against a target within Close range. On a success, the adversary takes d12+2 physical damage using the thrower's Proficiency. You can spend a Hope to target an additional adversary within Very Close range of the first. The second target takes half the damage dealt to the first target.

#### **■ POWERFUL BEAST**

(Bear, Bull, Moose, etc.)

Strength +1 | Evasion +3 Melee Strength d10+4 phy

Gain advantage on: navigate, protect, scare

Rampage: When you roll a 1 on a damage die, you can roll a d10 and add the result to the damage roll. Additionally, before you make an attack roll, you can mark a Stress to gain a +1 bonus to your Proficiency for that attack.

**Thick Hide:** You gain a +2 bonus to your damage thresholds.

#### **■** MIGHTY STRIDER

(Camel, Horse, Zebra, etc.)

Agility +1 | Evasion +2 Melee Agility d8+1 phy

Gain advantage on: leap, navigate, sprint

**Carrier:** You can carry up to two willing allies with you when you move.

Trample: Mark a Stress to move up to Close range in a straight line and make an attack against all targets within Melee range of the line. Targets you succeed against take d8+1 physical damage using your Proficiency and are temporarily Vulnerable.

#### **■ STRIKING SERPENT**

(Cobra, Rattlesnake, Viper, etc.)

Finesse +1 | Evasion +2 Very Close Finesse d8+4 phy

Gain advantage on: climb, deceive, sprint

**Venomous Strike:** Make an attack against any number of targets within Very Close range. On a success, a target is temporarily *Poisoned*. A *Poisoned* creature takes **1d10** physical direct damage each time they act.

**Warning Hiss:** Mark a Stress to force any number of targets within Melee range to move back to Very Close range.

#### **■ POUNCING PREDATOR**

(Cheetah, Lion, Panther, etc.)

Instinct +1 | Evasion +3 Melee Instinct d8+6 phy

Gain advantage on: attack, climb, sneak

**Fleet: Spend a Hope** to move up to Far range without rolling.

*Takedown:* Mark a Stress to move into Melee range of a target and make an attack roll against them. On a success, you gain a +2 bonus to your Proficiency for this attack and the target must mark a Stress.

### **■ WINGED BEAST**

(Hawk, Owl, Raven, etc.)

Finesse +1  $\mid$  Evasion +3 Melee Finesse d4+2 phy

Gain advantage on: deceive, locate, scare

Bird's-Eye View: You can fly at will. Once per rest while you are airborne, you can ask the GM a question about the scene below you without needing to roll. The first time a character makes a roll to act on this information, they gain advantage on the roll.

**Hollow Bones:** You gain a -2 penalty to your damage thresholds.



## TIER 3

#### **■** GREAT PREDATOR

(Dire Wolf, Velociraptor, Sabertooth Tiger, etc.)

Strength +2 | Evasion +2 Melee Strength d12+8 phy

Gain advantage on: attack, sneak, sprint

**Carrier:** You can carry up to two willing allies with you when you move.

**Vicious Maul:** When you succeed on an attack against a target, you can **spend a Hope** to make them temporarily *Vulnerable* and gain a +1 bonus to your Proficiency for this attack.

#### **■ MIGHTY LIZARD**

(Alligator, Crocodile, Gila Monster, etc.)

Instinct +2 | Evasion +1

Melee Instinct d10+7 phy

Gain advantage on: attack, sneak, track

**Physical Defense:** You gain a +3 bonus to your damage thresholds.

**Snapping Strike:** When you succeed on an attack against a target within Melee range, you can **spend a Hope** to clamp that opponent in your jaws, making them temporarily *Restrained* and *Vulnerable*.

#### **■ GREAT WINGED BEAST**

(Giant Eagle, Falcon, etc.)

Finesse +2 | Evasion +3 Melee Finesse d8+6 phy

Gain advantage on: deceive, distract, locate

Bird's-Eye View: You can fly at will. Once per rest while you are airborne, you can ask the GM a question about the scene below you without needing to roll. The first time a character makes a roll to act on this information, they gain advantage on the roll.

**Carrier:** You can carry up to two willing allies with you when you move.

## ■ AQUATIC PREDATOR

(Dolphin, Orca, Shark etc.)

Agility +2 | Evasion +4 Melee Agility d10+6 phy

Gain advantage on: attack, swim, track

**Aquatic:** You can breathe and move naturally underwater.

Vicious Maul: When you succeed on an attack against a target, you can spend a Hope to make them temporarily Vulnerable and gain a +1 bonus to your Proficiency for this attack.

#### LEGENDARY BEAST

(Upgraded Tier 1 Options)

**Evolved:** Pick a Tier 1 Beastform option and become a larger, more powerful version of that creature. While you're in this form, you retain all traits and features from the original form and gain the following bonuses:

- A +6 bonus to damage rolls
- A +1 bonus to the trait used by this form
- A +2 bonus to Evasion

#### LEGENDARY HYBRID

(Griffon, Sphinx, etc.)

Strength +2 | Evasion +3 Melee Strength d10+8

**Hybrid Features:** To transform into this creature, mark an additional Stress. Choose any two Beastform options from Tiers 1–2. Choose a total of four advantages and two features from those options.

## TIER 4

#### **■** MASSIVE BEHEMOTH

(Elephant, Mammoth, Rhinoceros, etc.)

Strength +3 | Evasion +1 Melee Strength d12+12 phy

Gain advantage on: locate, protect, scare, sprint

**Carrier:** You can carry up to four willing allies with you when you move.

**Demolish:** Spend a Hope to move up to Far range in a straight line and make an attack against all targets within Melee range of the line. Targets you succeed against take d8+10 physical damage using your Proficiency and are temporarily *Vulnerable*.

**Undaunted:** You gain a +2 bonus to all your damage thresholds.

#### **■ TERRIBLE LIZARD**

(Brachiosaurus, Tyrannosaurus, etc.)

Strength +3 | Evasion +2 Melee Strength d12+10 phy

Gain advantage on: attack, deceive, scare, track

**Devastating Strikes:** When you deal Severe damage to a target within Melee range, you can **mark a Stress** to force them to mark an additional Hit Point.

**Massive Stride:** You can move up to Far range without rolling. You ignore rough terrain (at the GM's discretion) due to your size.

#### MYTHIC AERIAL HUNTER

(Dragon, Pterodactyl, Roc, Wyvern, etc.)

Finesse +3 | Evasion +4 Melee Finesse d10+11 phy

Gain advantage on: attack, deceive, locate, navigate

**Carrier:** You can carry up to three willing allies with you when you move.

**Deadly Raptor:** You can fly at will and move up to Far range as part of your action. When you move in a straight line into Melee range of a target from at least Close range and make an attack against that target in the same action, you can reroll all damage dice that rolled a result lower than your Proficiency.

## **■ EPIC AQUATIC BEAST**

(Giant Squid, Whale, etc.)

Agility +3 | Evasion +3 Melee Agility d10+10 phy

Gain advantage on: locate, protect, scare, track

**Ocean Master:** You can breathe and move naturally underwater. When you succeed on an attack against a target within Melee range, you can temporarily *Restrain* them.

**Unyielding:** When you would mark an Armor Slot, roll a **d6**. On a result of 5 or higher, reduce the severity by one threshold without marking an Armor Slot.

#### **MYTHIC BEAST**

(Upgraded Tier 1 or Tier 2 Options)

**Evolved:** Pick a Tier 1 or Tier 2 Beastform option and become a larger, more powerful version of that creature. While you're in this form, you retain all traits and features from the original form and gain the the following bonuses:

- A+9 bonus to damage rolls
- A +2 bonus to the trait used by this form
- A +3 bonus to Evasion
- Your damage die increases by one size (d6 becomes d8, d8 becomes d10, etc.)

#### **■ MYTHIC HYBRID**

(Chimera, Cockatrice, Manticore, etc.)

Strength +3 | Evasion +2 Strength Melee d12+10 phy

**Hybrid Features:** To transform into this creature, mark 2 additional Stress. Choose any three Beastform options from Tiers 1–3. Choose a total of five advantages and three features from those options.



+1 Agility, 0 Strength, +1 Finesse, +2 Instinct, -1 Presence, 0 Knowledge

#### SUGGESTED PRIMARY WEAPON

Shortstaff - Instinct Close - d8+1 mag - One-Handed

#### SUGGESTED SECONDARY WEAPON

Round Shield - Strength Melee - d4 phy - One-Handed Protective: +1 to Armor Score

## SUGGESTED ARMOR

Leather Armor - Thresholds 6/13 - Score 3

#### **INVENTORY**

#### TAKF:

a torch, 50 feet of rope, basic supplies, and a handful of gold

#### THEN CHOOSE BETWEEN:

a Minor Health Potion OR a Minor Stamina Potion

#### **AND EITHER:**

a small bag of rocks and bones OR a strange pendant found in the dirt

#### **CHARACTER DESCRIPTION**

Choose one (or more) from each line, or write your own description.

Clothes that are: camouflaged, grown, loose, natural, patchwork, regal, scraps

Eyes like: carnations, earth, endless ocean, fire, ivy, lilacs, night, seafoam, winter

Body that's: broad, carved, curvy, lanky, rotund, short, stocky, tall, thin, tiny, toned

Skin the color of: ashes, clover, falling snow, fine sand, obsidian, rose, sapphire, wisteria

Attitude like: a firecracker, a fox, a guide, a hippie, a witch

## **BACKGROUND QUESTIONS**

Answer any of the following background guestions. You can also create your own questions.

Why was the community you grew up in so reliant on nature and its creatures?

Who was the first wild animal you bonded with? Why did your bond end?

Who has been trying to hunt you down? What do they want from you?

Then work with the GM to generate two starting Experiences for your character.

#### CONNECTIONS

Ask your fellow players one of the following questions for their character to answer, or create your own questions.

What did you confide in me that makes me leap into danger for you every time?

What animal do I say you remind me of?

What affectionate nickname have you given me?

## TIER 2: LEVELS 2-4

At level 2, gain an additional Experience at +2 and gain a +1 bonus to your Proficiency.

Choose two options from the list below and mark them.

Gain a +1 bonus to two unmarked character
traits and mark them.

Permanently gain one Hit Point slot.

Permanently gain one Stress slot. Permanently gain a +1 bonus to two

Experiences.

Choose an additional domain card of your level or lower from a domain you have access to (up to level 4).

Permanently gain a +1 bonus to your Evasion.

Update your level and adjust your damage thresholds accordingly. Take an additional domain card of your level or lower from a domain you have access to.

Daggerheart © Darrington Press 2025

## TIER 3: LEVELS 5-7

At level 5, gain an additional Experience at +2 and clear all marks on character traits. Then gain a +1 bonus to your Proficiency.

Choose two options from the list below or any from the previous tier and mark them.

Gain a +1 bonus to two unmarked character
 traits and mark them.

Permanently gain one Hit Point slot.

Permanently gain one Stress slot. Permanently gain a +1 bonus to two Experiences.

Choose an additional domain card of your level or lower from a domain you have access to (up to level 7).

Permanently gain a +1 bonus to your Evasion.

Take an upgraded subclass card. Then cross out the multiclass option for this tier.

Increase your Proficiency by +1.

Multiclass: Choose an additional class for your character, then cross out an unused "Take an upgraded subclass card" and the other multiclass option on this sheet.

Update your level and adjust your damage thresholds accordingly. Take an additional domain card of your level or lower from a domain you have access to.

## TIER 4: LEVELS 8-10

At level 8, gain an additional Experience at +2 and clear all marks on character traits. Then gain a +1 bonus to your Proficiency.

Choose two options from the list below or any from the previous tier and mark them.

Gain a +1 bonus to two unmarked character traits and mark them.
traits and mark them.

Permanently gain one Hit Point slot. Permanently gain one Stress slot.

Permanently gain a +1 bonus to two Experiences.

Choose an additional domain card of your level or lower from a domain you have

Permanently gain a +1 bonus to your Evasion.

Take an upgraded subclass card. Then cross out the multiclass option for this tier.

Increase your Proficiency by +1.

Multiclass: Choose an additional class for your character, then cross out an unused "Take an upgraded subclass card" and the

other multiclass option on this sheet. Update your level and adjust your damage thresholds accordingly. Take an additional domain

card of your level or lower from a domain you have access to.



NAME

HERITAGE

**PRONOUNS** 

SUBCLASS





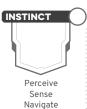




Maneuver







**ACTIVE WEAPONS** 



Deceive

Recall Analyze Comprehend

## **DAMAGE & HEALTH**

Add your current level to your damage thresholds.













Spend a Hope to use an experience or help an ally.



Frontline Tank: Spend 3 Hope to clear 2 Armor Slots.

## **EXPERIENCE**

CHEST

### GOLD

HANDFULS BAGS

#### **CLASS FEATURE**

#### **UNSTOPPABLE**

Once per long rest, you can become *Unstoppable*. You gain an Unstoppable Die. At level 1, your Unstoppable Die is a **d4**. Place it on this sheet in the space provided, starting with the 1 value facing up. After you make a damage roll that deals 1 or more Hit Points to a target, increase the Unstoppable Die value by one. When the die's value would exceed its maximum value or when the scene ends, remove the die and drop out of *Unstoppable*. At level 5, your Unstoppable Die increases to a **d6**.

While Unstoppable, you gain the following benefits:

- You reduce the severity of physical damage by one threshold (Severe to Major, Major to Minor, Minor to None).
- You add the current value of the Unstoppable Die to your damage roll.
- You can't be Restrained or Vulnerable.

RIMARY		
	:	
NAME	TRAIT & RANGE	DAMAGE DICE & TYPE
FEATURE		
ECONDARY		
	•	
NAME	TRAIT & RANGE	DAMAGE DICE & TYPE
FEATURE		
	ACTIVE ARMOR	
NAME	BASE THRI	ESHOLDS BASE SCORE
FEATURE		

**INVENTORY** 

INVENTORY WEAPON			☐ PRIMARY	SECONDAR
	0 0 0 0	~ ~	**************************************	
NAME	TRAIT & RANGE		DAMAGE	DICE & TYPE
FEATURE				
NVENTORY WEAPON		<b>~</b>	PRIMARY	SECONDA
	0 0 0 0		***	
NAME	TRAIT & RANGE		DAMAGE	DICE & TYPE
FEATURE				



+1 Agility, +2 Strength, -1 Finesse, 0 Instinct, +1 Presence, 0 Knowledge

#### SUGGESTED PRIMARY WEAPON

Battleaxe - Strength Melee - d10+3 phy - Two-Handed

#### SUGGESTED ARMOR

Chainmail Armor - Thresholds 7/15 - Score 4 Heavy: -1 to Evasion

#### **INVENTORY**

#### TAKF:

a torch, 50 feet of rope, basic supplies, and a handful of gold

#### THEN CHOOSE BETWEEN:

a Minor Health Potion OR a Minor Stamina Potion

#### AND EITHER:

a totem from your mentor **OR** a secret key

#### **CHARACTER DESCRIPTION**

Choose one (or more) from each line, or write your own description.

Clothes that are: casual, intricate, loose, padded, royal, tactical, weathered

Eyes like: carnations, earth, endless ocean, fire, ivy, lilacs, night, seafoam, winter

Body that's: broad, carved, curvy, lanky, rotund, short, stocky, tall, thin, tiny, toned

Skin the color of: ashes, clover, falling snow, fine sand, obsidian, rose, sapphire, wisteria

Attitude like: a captain, a caretaker, an elephant, a general, a wrestler

## **BACKGROUND QUESTIONS**

Answer any of the following background guestions. You can also create your own questions.

Who from your community did you fail to protect, and why do you still think of them?

You've been tasked with protecting something important and delivering it somewhere dangerous. What is it, and where does it need to go?

You consider an aspect of yourself to be a weakness. What is it, and how has it affected you?

Then work with the GM to generate two starting Experiences for your character.

#### CONNECTIONS

Ask your fellow players one of the following questions for their character to answer, or create your own questions.

How did I save your life the first time we met?

What small gift did you give me that you notice I always carry with me?

What lie have you told me about yourself that I absolutely believe?

## TIER 2: LEVELS 2-4

At level 2, gain an additional Experience at +2 and gain a +1 bonus to your Proficiency.

Choose two options from the list below and mark them.

Gain a +1 bonus to two unmarked character traits and mark them.
traits and mark them.

Permanently gain one Hit Point slot.

Permanently gain one Stress slot. Permanently gain a +1 bonus to two Experiences.

access to (up to level 4).

Choose an additional domain card of your level or lower from a domain you have

Permanently gain a +1 bonus to your Evasion.

Update your level and adjust your damage thresholds accordingly. Take an additional domain card of your level or lower from a domain you have access to.



Daggerheart © Darrington Press 2025

## TIER 3: LEVELS 5-7

At level 5, gain an additional Experience at +2 and clear all marks on character traits. Then gain a +1 bonus to your Proficiency.

Choose two options from the list below or any from the previous tier and mark them.

	Gain a +1 bonus to two unmarked character traits and mark them.
--	---

Permanently gain one Hit Point slot.

Permanently gain one Stress slot. Permanently gain a +1 bonus to two Experiences.

Choose an additional domain card of your level or lower from a domain you have access to (up to level 7).

Permanently gain a +1 bonus to your Evasion.

Take an upgraded subclass card. Then cross out the multiclass option for this tier.

Increase your Proficiency by +1.

Multiclass: Choose an additional class for your character, then cross out an unused "Take an upgraded subclass card" and the other multiclass option on this sheet.

Update your level and adjust your damage thresholds accordingly. Take an additional domain card of your level or lower from a domain you have access to.

## TIER 4: LEVELS 8-10

At level 8, gain an additional Experience at +2 and clear all marks on character traits. Then gain a +1 bonus to your Proficiency.

Choose two options from the list below or any from the previous tier and mark them.

	Gain a +1 bonus to two unmarked character traits and mark them.
--	---

Permanently gain one Hit Point slot. Permanently gain one Stress slot.

Permanently gain a +1 bonus to two

Choose an additional domain card of your

level or lower from a domain you have

Permanently gain a +1 bonus to your Evasion. Take an upgraded subclass card. Then

cross out the multiclass option for this tier.

Increase your Proficiency by +1.

Multiclass: Choose an additional class for

your character, then cross out an unused "Take an upgraded subclass card" and the other multiclass option on this sheet.

RANGER × S **BONE & SAGE** 

NAME

SUBCLASS









Maneuver

HERITAGE

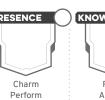






**ACTIVE WEAPONS** 

**PRONOUNS** 



Deceive



## **DAMAGE & HEALTH**

Add your current level to your damage thresholds.















Spend a Hope to use an experience or help an ally.



Hold Them Off: Spend 3 Hope when you succeed on an attack with a weapon to use that same roll against two additional adversaries within range of the attack.

## **EXPERIENCE**

## **GOLD**

HANDFULS





#### **CLASS FEATURE**

#### **RANGER'S FOCUS**

Spend a Hope and make an attack against a target. On a success, deal your attack's normal damage and temporarily make the attack's target your Focus. Until this feature ends or you make a different creature your Focus, you gain the following benefits against your Focus:

- You know precisely what direction they are in.
- When you deal damage to them, they must mark a Stress.
- When you fail an attack against them, you can end your Ranger's Focus feature to reroll your Duality Dice.

PRIMARY			
NAME	TRAIT & RANGE	DAMA	GE DICE & TYPE
FEATURE			
ECONDARY			
		**	
NAME	TRAIT & RANGE	DAMA	GE DICE & TYPI
FEATURE			
	ACTIVE ARMOR		
			© 0 0 0 0 0 0 0 0 0 0 0 0 0 0 0 0 0 0 0
NAME	BASE THRE	SHOLDS	BASE SCORE
FEATURE			

	INVENTOR	RΥ		
INVENTORY WEAPON		00	PRIMARY	SECONDAR
_			0 0 0 0 0 0 0 0 0 0 0 0 0 0 0 0 0 0 0	
NAME	TRAIT & RANGE	:	DAMAGE	DICE & TYPE
FEATURE				
INVENTORY WEAPON		<b>6</b>	PRIMARY	SECONDAR
_	:		0 0 0 0	
NAME	TRAIT & RANGE		DAMAGE	DICE & TYPE
FEATURE				



## RANGER COMPANION



COMPANION NAME  Start at 10	
	1
Work with the GM to decide what kind of animal you have as your companion. Give them a name and draw or	
attach a picture of them in the space above. Then create two Experiences for your companion based on their	
training and the history you have together. Finally, describe their method of dealing damage (their standard	
attack) and record it in the "Attack & Damage" section. Their damage starts at d6 and their range starts at N	Aelee.
COMPANION EXPERIENCE	
Start with +2 in two Experiences. Whenever you gain a new Experience, <b>Example Companion Experie</b>	ences
your companion also gains one. All new Experiences start at +2.  Bold Distraction, Expert Climb	ner
Fetch, Friendly, Guardian of th	*
Forest, Horrifying, Intimidating	g,
Loyal Until the End, Navigation	٦,
Nimble, Nobody Left Behind, On High Alert, Protective,	
Koyai Companion, Scout,	
Royal Companion, Scout, Service Animal, Trusted Moun	
Service Animal, Trusted Moun Vigilant, We Always Find Them	١,
Service Animal, Trusted Moun	١,
Service Animal, Trusted Moun Vigilant, We Always Find Them	١,
Service Animal, Trusted Moun Vigilant, We Always Find Them You Can't Hit What You Can't F	n, Find
Service Animal, Trusted Moun Vigilant, We Always Find Them You Can't Hit What You Can't F	n, Find
Service Animal, Trusted Moun Vigilant, We Always Find Them You Can't Hit What You Can't Find Them You Can't Find Them You Can't Hit What You Can't Find Them You	n, Find
Service Animal, Trusted Moun Vigilant, We Always Find Them You Can't Hit What You Can't F	n, Find
Service Animal, Trusted Moun Vigilant, We Always Find Them You Can't Hit What You Can't Find Can't Find Can't Hit What You Can't Find Ca	n, Find
Service Animal, Trusted Moun Vigilant, We Always Find Them You Can't Hit What You Can't Find Them You Can't Find Them You Can't Hit What You Can't Find Them You	n, Find
Make a Spellcast Roll to connect with your companion and command them to take action. Spend a Hope of add an applicable Companion Experience to the roll. On a success with Hope, if your next action builds on success, you gain advantage on the roll.  ATTACK & DAMAGE  When your character levels up, choose one available of the success.	n, Find to their option
Make a Spellcast Roll to connect with your companion and command them to take action. Spend a Hope of add an applicable Companion Experience to the roll. On a success with Hope, if your next action builds on success, you gain advantage on the roll.  ATTACK & DAMAGE  TRAINING  When your character levels up, choose one available of for your companion from the following list and mark in the service of the roll of of the ro	n, Find to their option
Make a Spellcast Roll to connect with your companion and command them to take action. Spend a Hope of add an applicable Companion Experience to the roll. On a success with Hope, if your next action builds on success, you gain advantage on the roll.  ATTACK & DAMAGE  When your character levels up, choose one available for your companion from the following list and mark in the standard Attack  Range	option t here.
Make a Spellcast Roll to connect with your companion and command them to take action. Spend a Hope of add an applicable Companion Experience to the roll. On a success with Hope, if your next action builds on success, you gain advantage on the roll.  ATTACK & DAMAGE  TRAINING  When your character levels up, choose one available of for your companion from the following list and mark in the service of the roll of of the ro	option t here.
Make a Spellcast Roll to connect with your companion and command them to take action. Spend a Hope of add an applicable Companion Experience to the roll. On a success with Hope, if your next action builds on success, you gain advantage on the roll.  ATTACK & DAMAGE  TRAINING  When your character levels up, choose one available of for your companion from the following list and mark in the following li	option t here.
Make a Spellcast Roll to connect with your companion and command them to take action. Spend a Hope of add an applicable Companion Experience to the roll. On a success with Hope, if your next action builds on success, you gain advantage on the roll.  ATTACK & DAMAGE  TRAINING  When your character levels up, choose one available for your companion from the following list and mark in the success of your companion to attack, they gain any benefits that would normally only  I light in the Park:  Use this as an additive up character levels up, choose one available for your companion Experience of your choice.  Use this as an additive up character levels up, choose one available for your companion Experience of your choice.	option t here.
Service Animal, Trusted Moun Vigilant, We Always Find Them You Can't Hit What You Can't Find Them You Can't Find	option t here. ent +1 bonus to a
Make a Spellcast Roll to connect with your companion and command them to take action. Spend a Hope add an applicable Companion Experience to the roll. On a success with Hope, if your next action builds on success, you gain advantage on the roll.  ATTACK & DAMAGE  TRAINING  When your character levels up, choose one available for your companion from the following list and mark in the following list and mark in the part of th	option t here. ent +1 bonus to a conal acter ake time during
Make a Spellcast Roll to connect with your companion and command them to take action. Spend a Hope of add an applicable Companion Experience to the roll. On a success with Hope, if your next action builds on a success, you gain advantage on the roll.  ATTACK & DAMAGE  TRAINING  When your character levels up, choose one available for your companion from the following list and mark in the your companion to attack, they gain any benefits that would normally only apply to you (such as the effects of "Ranger's Focus"). On a success, their damage roll uses your Proficiency and their damage die.  Service Animal, Trusted Moun Vigilant, We Always Find Them You Can't	option t here. ent +1 bonus to a conal acter ake time during
Make a Spellcast Roll to connect with your companion and command them to take action. Spend a Hope of add an applicable Companion Experience to the roll. On a success with Hope, if your next action builds on a success, you gain advantage on the roll.  ATTACK & DAMAGE  TRAINING  When your character levels up, choose one available of for your companion from the following list and mark in the specific stat would normally only apply to you (such as the effects of "Ranger's Focus"). On a success, their damage roll uses your Proficiency and their damage die.  STRESS  Service Animal, Trusted Moun Vigilant, We Always Find Them You Can't File Mount of the Your Can't File Mount of the Your Can't File Mount of the Your Charles and them You Can't File Mount of the Your of the Your of the Your of the Your companion gains a permane Companion Experience of your choice.  Use this as an additional Hope slot your charcan mark.  Creature Comfort: Once per rest, when you they your companion love you can gain a Hope or you can both clear as the Your Can't File Mount of the Your Can't File Moun	option t here. ent +1 bonus to a conal acter ake time during and attention, Stress.
Make a Spellcast Roll to connect with your companion and command them to take action. Spend a Hope add an applicable Companion Experience to the roll. On a success with Hope, if your next action builds on success, you gain advantage on the roll.  ATTACK & DAMAGE  TRAINING  When your character levels up, choose one available for your companion from the following list and mark in the park:  Intelligent: Your companion gains a permane Companion Experience of your choice.  Use this as an additing Hope slot your character levels up, choose one available for your companion Experience of your choice.  Light in the Dark:  Creature Comfort: Once per rest, when you to a quiet moment to give your companion love you can gain a Hope or you can both clear a suited moment to give your companion takes dama mark one of your Armor Slots instead of mark	option t here. ent +1 bonus to a conal acter ake time during and attention, Stress.
Make a Spellcast Roll to connect with your companion and command them to take action. Spend a Hope add an applicable Companion Experience to the roll. On a success with Hope, if your next action builds on success, you gain advantage on the roll.  ATTACK & DAMAGE  TRAINING  When your character levels up, choose one available for your companion from the following list and mark in the position of the following list and mark in the position of th	option t here. ent +1 bonus to a conal acter ake time during and attention, Stress.
Make a Spellcast Roll to connect with your companion and command them to take action. Spend a Hope of add an applicable Companion Experience to the roll. On a success with Hope, if your next action builds on success, you gain advantage on the roll.  ATTACK & DAMAGE  TRAINING  When your character levels up, choose one available for your companion from the following list and mark in the policy of the policy	option t here. ent +1 bonus to a conal acter ake time during and attention, Stress. age, you can arking one of
Make a Spellcast Roll to connect with your companion and command them to take action. Spend a Hope of add an applicable Companion Experience to the roll. On a success with Hope, if your next action builds on success, you gain advantage on the roll.  ATTACK & DAMAGE  TRAINING  When your character levels up, choose one available of for your companion from the following list and mark in the position of the following list and mark in the position of the following list and mark in the position of the following list and mark in the position of the following list and mark in the position of the following list and mark in the position of the following list and mark in the position of the following list and mark in the position of the following list and mark in the position of the following list and mark in the position of the position of the following list and mark in the position of the position of the following list and mark in the position of the po	option t here. ent +1 bonus to a conal acter ake time during and attention, Stress. age, you can arking one of
Make a Spellcast Roll to connect with your companion and command them to take action. Spend a Hope of add an applicable Companion Experience to the roll. On a success with Hope, if your next action builds on success, you gain advantage on the roll.  ATTACK & DAMAGE  TRAINING  When your character levels up, choose one available for your companion from the following list and mark in the policy of the policy	option t here. ent +1 bonus to a conal acter ake time during e and attention, Stress. age, you can arking one of dice or range
Make a Spellcast Roll to connect with your companion and command them to take action. Spend a Hope add an applicable Companion Experience to the roll. On a success with Hope, if your next action builds on success, you gain advantage on the roll.  ATTACK & DAMAGE  TRAINING  When your character levels up, choose one available for your companion from the following list and mark in the positive for your companion from the following list and mark in the positive for your companion Experience of your choice.  When you command your companion to attack, they gain any benefits that would normally only apply to you (such as the effects of "Ranger's Focus"). On a success, their damage roll uses your Proficiency and their damage die.  STRESS  Armored: When your companion would take any amount of damage, they mark a Stress. When they mark their last Stress, they drop out of the scene (by hiding, fleeing, or a similar action).  Bonded: When you mark your last Hit Point, in the Dark:    Vicious: Increase your companion's damage by one step (d6 to d8, Close to Far, etc.).	option t here. ent +1 bonus to a conal acter ake time during e and attention, Stress. age, you can arking one of dice or range al Stress slot. your companion
Make a Spellcast Roll to connect with your companion and command them to take action. Spend a Hope add an applicable Companion Experience to the roll. On a success with Hope, if your next action builds on success, you gain advantage on the roll.  ATTACK & DAMAGE  TRAINING  When your character levels up, choose one available of royour companion from the following list and mark in the policy of the success, their damage roll uses your Proficiency and their damage die.  When your companion would take any amount of damage, they mark a Stress. When they mark their last Stress, they drop out of the scene (by hiding, fleeing, or a similar action). They remain unavailable until the start of	option t here. ent +1 bonus to a conal acter ake time during e and attention, Stress. age, you can arking one of dice or range al Stress slot. your companion mber of <b>d6s</b>
Make a Spellcast Roll to connect with your companion and command them to take action. Spend a Hope of add an applicable Companion Experience to the roll. On a success with Hope, if your next action builds on success, you gain advantage on the roll.  ATTACK & DAMAGE  TRAINING  When your character levels up, choose one available of for your companion from the following list and mark in the your companion from the following list and mark in the your companion experience of your choice.  When you command your companion to attack, they gain any benefits that would normally only apply to you (such as the effects of "Ranger's Focus"). On a success, their damage roll uses your Proficiency and their damage die.  STRESS  When your companion would take any amount of damage, they mark a Stress. When they mark their last Stress, they drop out of the scene (by hiding, fleeing, or a similar action). They remain unavailable until the start of your next long rest, where they return with	option their  option t here.  ent +1 bonus to a  conal acter ake time during and attention, Stress. age, you can arking one of dice or range al Stress slot. your companion mber of d6s e and mark
Make a Spellcast Roll to connect with your companion and command them to take action. Spend a Hope of add an applicable Companion Experience to the roll. On a success with Hope, if your next action builds on success, you gain advantage on the roll.  ATTACK & DAMAGE  TRAINING  When your character levels up, choose one available of for your companion from the following list and mark in the your gain any benefits that would normally only apply to you (such as the effects of "Ranger's Focus"). On a success, their damage roll uses your Proficiency and their damage die.  STRESS  When your companion would take any amount of damage, they mark a Stress. When they mark their last Stress, they drop out of the scene (by hiding, fleeing, or a similar action). They remain unavailable until the start of your next long rest, where they return with 1 Stress cleared.  Stress cleared.	option their  option t here.  ent +1 bonus to a  conal acter ake time during and attention, Stress. age, you can arking one of dice or range al Stress slot. your companion mber of d6s e and mark
Make a Spellcast Roll to connect with your companion and command them to take action. Spend a Hope add an applicable Companion Experience to the roll.  ATTACK & DAMAGE  TRAINING  When your character levels up, choose one available for your companion from the following list and mark in your proficiency and their damage die.  STRESS  When your companion to attack, they gain any benefits that would normally only apply to you (such as the effects of "Ranger's Focus"). On a success, their damage roll uses your Proficiency and their damage die.  STRESS  When your companion would take any amount of damage, they mark a Stress. When they mark their last Stress, they drop out of the scene (by hiding, fleeing, or a similar action). They remain unavailable until the start of your next long rest, where they return with 1 Stress cleared.  Stress leared.  Service Animal, Trusted Moun Vigilant, We Always Find Them You Can't Her What You Can't Her What You Can't Her What You Can't Her What Your companion gains a permane Companion Experience of your choice.  Light in the Dark:  Use this as an addition a quiet moment to give your companion love you can gain a Hope or you can both clear as their Stress.  Armored: When your companion takes dama mark one of your Armor Slots instead of me their Stress.  Wicious: Increase your companion's damage by one step (d6 to d8, Close to Far, etc.).  Bonded: When you mark your last Hit Point, rushes to your side to comfort you. Roll a nu equal to the unmarked Stress slots they have them. If any roll a 6, your companion helps your companion he	option t here. ent +1 bonus to a conal acter ake time during e and attention, Stress. age, you can arking one of dice or range al Stress slot. your companion mber of d6s e and mark bu up. Clear your

+2 Agility, 0 Strength, +1 Finesse, +1 Instinct, -1 Presence, 0 Knowledge

#### SUGGESTED PRIMARY WEAPON

Shortbow - Agility Far - d6+3 phy - Two-Handed

#### **SUGGESTED ARMOR**

Leather Armor - Thresholds 6/13 - Score 3

#### **INVENTORY**

#### TAKE:

a torch, 50 feet of rope, basic supplies, and a handful of gold

#### THEN CHOOSE BETWEEN:

a Minor Health Potion **OR** a Minor Stamina Potion

#### **AND EITHER:**

a trophy from your first kill **OR** a seemingly broken compass

#### **CHARACTER DESCRIPTION**

Choose one (or more) from each line, or write your own description.

**Clothes that are:** flowing, muted, natural, stained, tactical, tight, woven

**Eyes like:** carnations, earth, endless ocean, fire, ivy, lilacs, night, seafoam, winter

**Body that's:** broad, carved, curvy, lanky, rotund, short, stocky, tall, thin, tiny, toned

**Skin the color of:** ashes, clover, falling snow, fine sand, obsidian, rose, sapphire, wisteria

**Attitude like:** a child, a ghost, a survivalist, a teacher, a watchdog

#### **BACKGROUND QUESTIONS**

Answer any of the following background questions. You can also create your own questions.

A terrible creature hurt your community, and you've vowed to hunt them down. What are they, and what unique trail or sign do they leave behind?

Your first kill almost killed you, too. What was it, and what part of you was never the same after that event?

You've traveled many dangerous lands, but what is the one place you refuse to go?

Then work with the GM to generate two starting Experiences for your character.

#### **CONNECTIONS**

Ask your fellow players one of the following questions for their character to answer, or create your own questions.

What friendly competition do we have?

Why do you act differently when we're alone than when others are around?

What threat have you asked me to watch for, and why are you worried about it?

## TIER 2: LEVELS 2-4

At level 2, gain an additional Experience at +2 and gain a +1 bonus to your Proficiency.

Choose two options from the list below and mark them.

Gain a +1 bonus to two unmarked characte
 traits and mark them.

Permanently gain one Hit Point slot.

Permanently gain one Stress slot.

Permanently gain a +1 bonus to two Experiences.

Choose an additional domain card of your level or lower from a domain you have access to (up to level 4).

Permanently gain a +1 bonus to your Evasion.

Update your level and adjust your damage thresholds accordingly. Take an additional domain card of your level or lower from a domain you have access to.

Daggerheart © Darrington Press 2025

## TIER 3: LEVELS 5-7

At level 5, gain an additional Experience at +2 and clear all marks on character traits. Then gain a +1 bonus to your Proficiency.

Choose two options from the list below or any from the previous tier and mark them.

	ain a +1 bonus to two unmarked character aits and mark them.
--	---

Permanently gain one Hit Point slot.

Permanently gain one Stress slot.

Permanently gain a +1 bonus to two

Experiences. 

Choose an additional domain card of your level or lower from a domain you have access to (up to level 7).

Permanently gain a +1 bonus to your Evasion.

Take an upgraded subclass card. Then cross out the multiclass option for this tier.

Increase your Proficiency by +1.

Multiclass: Choose an additional class for your character, then cross out an unused "Take an upgraded subclass card" and the other multiclass option on this sheet.

Update your level and adjust your damage thresholds accordingly. Take an additional domain card of your level or lower from a domain you have access to.

## **TIER 4:** LEVELS 8-10

At level 8, gain an additional Experience at +2 and clear all marks on character traits. Then gain a +1 bonus to your Proficiency.

Choose two options from the list below or any from the previous tier and mark them.

	Gain a +1 bonus to two unmarked character traits and mark them.
--	---

Permanently gain one Hit Point slot.

Permanently gain one Stress slot.

Permanently gain a +1 bonus to tw	0
-----------------------------------	---

Choose an additional domain card of your level or lower from a domain you have

Permanently gain a +1 bonus to your Evasion.

Take an upgraded subclass card. Then cross out the multiclass option for this tier.

Increase your Proficiency by +1.

Multiclass: Choose an additional class for your character, then cross out an unused "Take an upgraded subclass card" and the other multiclass option on this sheet.



NAME

HERITAGE

SUBCLASS

**PRONOUNS** 









Maneuver





Tinker





Deceive



## **DAMAGE & HEALTH**

Add your current level to your damage thresholds.















Spend a Hope to use an experience or help an ally.



Rogue's Dodge: Spend 3 Hope to gain a +2 bonus to your Evasion until the next time an attack succeeds against you. Otherwise, this bonus lasts until your next rest.

## **EXPERIENCE**

## **GOLD**

HANDFULS



CHEST

## **CLASS FEATURE**

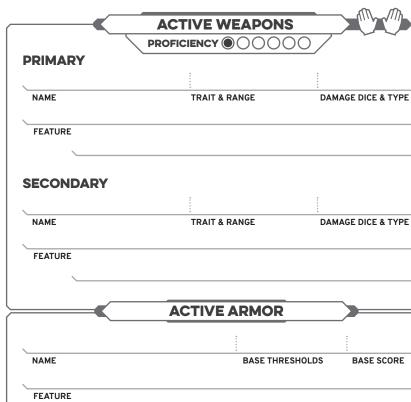
## **CLOAKED**

Any time you would be *Hidden*, you are instead *Cloaked*. In addition to the benefits of the Hidden condition, while Cloaked you remain unseen if you are stationary when an adversary moves to where they would normally see you. After you make an attack or end a move within line of sight of an adversary, you are no longer Cloaked.

## **SNEAK ATTACK**

When you succeed on an attack while Cloaked or while an ally is within Melee range of your target, add a number of d6s equal to your tier to your damage roll.

Level 1 is Tier 1 Levels 2-4 are Tier 2 Levels 5-7 are Tier 3 Levels 8-10 are Tier 4



INVENTORY				
				,
INVENTORY WEAPON		m m	□ PRIMARY	SECONDAR
INVENTORT WEAPON	:	VV	:	SECONDAR
NAME	TRAIT & RANGE		DAMAGE	DICE & TYPE
FEATURE				
INVENTORY WEAPON		(M) (M)	PRIMARY	SECONDAR
	TRAIT & RANGE		DAMACE	DICE & TYPE



+1 Agility, -1 Strength, +2 Finesse, 0 Instinct, +1 Presence, 0 Knowledge

#### **SUGGESTED PRIMARY WEAPON**

Dagger - Finesse Melee - d8+1 phy - One-Handed

#### SUGGESTED SECONDARY WEAPON

Small Dagger - Finesse Melee - d8 phy - One-Handed **Paired:** +2 to primary weapon damage to targets within Melee range

#### **SUGGESTED ARMOR:**

Gambeson Armor - Thresholds 5/11 - Score 3 *Flexible:* +1 to Evasion

#### **INVENTORY**

#### TAKE:

a torch, 50 feet of rope, basic supplies, and a handful of gold

#### THEN CHOOSE BETWEEN:

a Minor Health Potion **OR** a Minor Stamina Potion

#### **AND EITHER:**

a set of forgery tools **OR** a grappling hook

#### **CHARACTER DESCRIPTION**

Choose one (or more) from each line, or write your own description.

**Clothes that are:** clean, dark, inconspicuous, leather, scary, tactical, tight

**Eyes like:** carnations, earth, endless ocean, fire, ivy, lilacs, night, seafoam, winter

**Body that's:** broad, carved, curvy, lanky, rotund, short, stocky, tall, thin, tiny, toned

**Skin the color of:** ashes, clover, falling snow, fine sand, obsidian, rose, sapphire, wisteria

Attitude like: a bandit, a con artist, a gambler, a mob boss, a pirate

## **BACKGROUND QUESTIONS**

Answer any of the following background questions. You can also create your own questions.

What did you get caught doing that got you exiled from your home community?

You used to have a different life, but you've tried to leave it behind. Who from your past is still chasing you?

Who from your past were you most sad to say goodbye to?

Then work with the GM to generate two starting Experiences for your character.

#### CONNECTIONS

Ask your fellow players one of the following questions for their character to answer, or create your own questions.

What did I recently convince you to do that got us both in trouble?

What have I discovered about your past that I hold secret from the others?

Who do you know from my past, and how have they influenced your feelings about me?

## TIER 2: LEVELS 2-4

At level 2, gain an additional Experience at +2 and gain a +1 bonus to your Proficiency.

Choose two options from the list below and mark them.

Gain a +1 bonus to two unmarked characte
traits and mark them.

Permanently gain one Hit Point slot.

Permanently gain one Stress slot.

Permanently gain a +1 bonus to two Experiences.

access to (up to level 4).

Choose an additional domain card of your level or lower from a domain you have

Permanently gain a +1 bonus to your Evasion.

Update your level and adjust your damage thresholds accordingly. Take an additional domain card of your level or lower from a domain you have access to.



Daggerheart © Darrington Press 2025

## TIER 3: LEVELS 5-7

At level 5, gain an additional Experience at +2 and clear all marks on character traits. Then gain a +1 bonus to your Proficiency.

Choose two options from the list below or any from the previous tier and mark them.

	Gain a +1 bonus to two unmarked character traits and mark them.
--	---

Permanently gain one Hit Point slot.

Permanently gain one Stress slot.

Permanently gain a +1 bonus to two

Experiences.

Choose an additional domain card of your level or lower from a domain you have access to (up to level 7).

Permanently gain a +1 bonus to your Evasion.

Take an upgraded subclass card. Then cross out the multiclass option for this tier.

Increase your Proficiency by +1.

Multiclass: Choose an additional class for your character, then cross out an unused "Take an upgraded subclass card" and the other multiclass option on this sheet.

Update your level and adjust your damage thresholds accordingly. Take an additional domain card of your level or lower from a domain you have access to.

## **TIER 4:** LEVELS 8-10

At level 8, gain an additional Experience at +2 and clear all marks on character traits. Then gain a +1 bonus to your Proficiency.

Choose two options from the list below or any from the previous tier and mark them.

	Gain a +1 bonus to two unmarked character traits and mark them.
--	---

Permanently gain one Hit Point slot.

Permanently gain one Stress slot.

	Permanently of	gain a	+1 bonus	to two
_	Experiences.			

Choose an additional domain card of your level or lower from a domain you have

Permanently gain a +1 bonus to your Evasion.

Take an upgraded subclass card. Then cross out the multiclass option for this tier.

Increase your Proficiency by +1.

Multiclass: Choose an additional class for your character, then cross out an unused "Take an upgraded subclass card" and the other multiclass option on this sheet.



HERITAGE

SUBCLASS









Maneuver

NAME

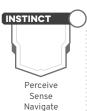


**PRIMARY** 

NAME

FEATURE





**ACTIVE WEAPONS** 

**PRONOUNS** 



Deceive

BASE THRESHOLDS

Recall Analyze Comprehend

BASE SCORE

## **DAMAGE & HEALTH**

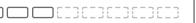
Add your current level to your damage thresholds.















Spend a Hope to use an experience or help an ally.



Life Support: Spend 3 Hope to clear a Hit Point on an ally within Close range.

## **EXPERIENCE**

## **GOLD**

HANDFULS





#### **CLASS FEATURE**

## **PRAYER DICE**

At the beginning of each session, roll a number of **d4s** equal to your subclass's Spellcast trait and place them on this sheet in the space provided. These are your Prayer Dice. You can spend any number of Prayer Dice to aid yourself or an ally within Far range. You can use a spent die's value to reduce incoming damage, add to a roll's result after the roll is made, or gain Hope equal to the result. At the end of each session, clear all unspent Prayer Dice.



## NAME TRAIT & RANGE DAMAGE DICE & TYPE FEATURE **SECONDARY** NAME **TRAIT & RANGE DAMAGE DICE & TYPE** FEATURE **ACTIVE ARMOR**

	INVENTOR	PΥ		
INVENTORY WEAPON		$\bigcirc$	PRIMARY	SECONDAR
	* * * * * *		0 0 0 0 0	
NAME	TRAIT & RANGE		DAMAGE	DICE & TYPE
FEATURE				
INVENTORY WEAPON			PRIMARY	SECONDAR
	0 9 9 8		***	
NAME	TRAIT & RANGE		DAMAGE	DICE & TYPE
FEATURE				



0 Agility, +2 Strength, 0 Finesse, +1 Instinct, +1 Presence, -1 Knowledge

#### SUGGESTED PRIMARY WEAPON

Hallowed Axe - Strength Melee - d8+1 mag - One-Handed

#### SUGGESTED SECONDARY WEAPON

Round Shield - Strength Melee - d4 phy - One-Handed **Protective:** +1 to Armor Score

#### **SUGGESTED ARMOR:**

Chainmail Armor - Thresholds 7/15 - Score 4 *Heavy:* -1 to Evasion

#### **INVENTORY**

#### TAKE:

a torch, 50 feet of rope, basic supplies, and a handful of gold

#### THEN CHOOSE BETWEEN:

a Minor Health Potion **OR** a Minor Stamina Potion

#### **AND EITHER:**

a bundle of offerings **OR** a sigil of your god

#### **CHARACTER DESCRIPTION**

Choose one (or more) from each line, or write your own description.

**Clothes that are:** glowing, rippling, ornate, tight, modest, strange, natural

**Eyes like:** carnations, earth, endless ocean, fire, ivy, lilacs, night, seafoam, winter

**Body that's:** broad, carved, curvy, lanky, rotund, short, stocky, tall, thin, tiny, toned

**Skin the color of:** ashes, clover, falling snow, fine sand, obsidian, rose, sapphire, wisteria

**Attitude like:** an angel, a doctor, an evangelist, a monk, a priest

#### **BACKGROUND QUESTIONS**

Answer any of the following background questions. You can also create your own questions.

Which god did you devote yourself to? What incredible feat did they perform for you in a moment of desperation?

How did your appearance change after taking your oath?

In what strange or unique way do you communicate with your god?

Then work with the GM to generate two starting Experiences for your character.

#### CONNECTIONS

Ask your fellow players one of the following questions for their character to answer, or create your own questions.

What promise did you make me agree to, should you die on the battlefield?

Why do you ask me so many questions about my god?

You've told me to protect one member of our party above all others, even yourself. Who are they and why?

## TIER 2: LEVELS 2-4

At level 2, gain an additional Experience at +2 and gain a +1 bonus to your Proficiency.

Choose two options from the list below and mark them.

Gain a +1 bonus to two unmarked characte
traits and mark them.

Permanently gain one Hit Point slot.

Permanently gain one Stress slot.

Permanently gain a +1 bonus to two Experiences.

Choose an additional domain card of your level or lower from a domain you have access to (up to level 4).

Permanently gain a +1 bonus to your Evasion.

Update your level and adjust your damage thresholds accordingly. Take an additional domain card of your level or lower from a domain you have access to.

Sales Sales

Daggerheart © Darrington Press 2025

## TIER 3: LEVELS 5-7

At level 5, gain an additional Experience at +2 and clear all marks on character traits. Then gain a +1 bonus to your Proficiency.

Choose two options from the list below or any from the previous tier and mark them.

Gain a +1 bonus to two unmarked character traits and mark them.
---

Permanently gain one Hit Point slot.

Permanently gain one Stress slot.

Permanently gain a +1 bonus to two Experiences.

Choose an additional domain card of your level or lower from a domain you have access to (up to level 7).

Permanently gain a +1 bonus to your Evasion.

Take an upgraded subclass card. Then cross out the multiclass option for this tier.

Increase your Proficiency by +1.

Multiclass: Choose an additional class for your character, then cross out an unused "Take an upgraded subclass card" and the other multiclass option on this sheet.

Update your level and adjust your damage thresholds accordingly. Take an additional domain card of your level or lower from a domain you have access to.

## **TIER 4:** LEVELS 8-10

At level 8, gain an additional Experience at +2 and clear all marks on character traits. Then gain a +1 bonus to your Proficiency.

Choose two options from the list below or any from the previous tier and mark them.

Gain a +1 bonus to two unmarked character
traits and mark them.

Permanently gain one Hit Point slot.

Permanently gain one Stress slot.
 i eminamentny gami one suless siot.

Permanently gain a +1 bonus to two Experiences.

Experiences.

Choose an additional domain card of your

level or lower from a domain you have access to.

Permanently gain a +1 bonus to your Evasion.

Take an upgraded subclass card. Then cross out the multiclass option for this tier.

Increase your Proficiency by +1.

Multiclass: Choose an additional class for your character, then cross out an unused "Take an upgraded subclass card" and the other multiclass option on this sheet.



NAME HERITAGE

SUBCLASS










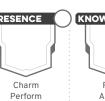
Maneuver







**PRONOUNS** 



Deceive

Recall Analyze Comprehend

## **DAMAGE & HEALTH**

Add your current level to your damage thresholds.















Spend a Hope to use an experience or help an ally.



Volatile Magic: Spend 3 Hope to reroll any number of your damage dice on an attack that deals magic damage.

## **EXPERIENCE**

## **GOLD**

HANDFULS





#### **CLASS FEATURE**

#### **ARCANE SENSE**

You can sense the presence of magical people and objects within Close range.

#### MINOR ILLUSION

Make a **Spelicast Roll (10)**. On a success, you create a minor visual illusion no larger than yourself within Close range. This illusion is convincing to anyone at Close range or farther.

#### **CHANNEL RAW POWER**

Once per long rest, you can place a domain card from your loadout into your vault and choose to either:

- Gain Hope equal to the level of the card.
- Enhance a spell that deals damage, gaining a bonus to your damage roll equal to twice the level of the card.

	<b>ACTIVE WEAPONS</b>	
	PROFICIENCY  O	
RIMARY		
		0 0 0 1 0
NAME	TRAIT & RANGE	DAMAGE DICE & TYPE
FEATURE		
ECONDARY		
NAME	TRAIT & RANGE	DAMAGE DICE & TYPE
FEATURE		
	ACTIVE ARMOR	
NAME	BASE THRESHO	DLDS BASE SCORE
FEATURE		

INVENTOR	Y		
	00	PRIMARY	SECONDAR
		:	
TRAIT & RANGE		DAMAGE	DICE & TYPE
	(h) (h)	PRIMARY	SECONDAR
***		0 0 0 0	
TRAIT & RANGE		DAMAGE DICE & TYPE	
	TRAIT & RANGE	TRAIT & RANGE	TRAIT & RANGE DAMAGE



0 Agility, -1 Strength, +1 Finesse, +2 Instinct, +1 Presence, 0 Knowledge

#### **SUGGESTED PRIMARY WEAPON**

Dualstaff - Instinct Far - d6+3 mag - Two-Handed

#### SUGGESTED ARMOR

Gambeson Armor - Thresholds 5/11 - Score 3 *Flexible:* +1 to Evasion

#### **INVENTORY**

#### TAKE:

a torch, 50 feet of rope, basic supplies, and a handful of gold

#### THEN CHOOSE BETWEEN:

a Minor Health Potion **OR** a Minor Stamina Potion

#### AND EITHER:

a whispering orb **OR** a family heirloom

#### **CHARACTER DESCRIPTION**

Choose one (or more) from each line, or write your own description.

Clothes that are: always moving, flamboyant, inconspicuous, layered, ornate, tight

**Eyes like:** carnations, earth, endless ocean, fire, ivy, lilacs, night, seafoam, winter

**Body that's:** broad, carved, curvy, lanky, rotund, short, stocky, tall, thin, tiny, toned

**Skin the color of:** ashes, clover, falling snow, fine sand, obsidian, rose, sapphire, wisteria

**Attitude like:** a celebrity, a commander, a politician, a prankster, a wolf in sheep's clothing

## **BACKGROUND QUESTIONS**

Answer any of the following background questions. You can also create your own questions.

What did you do that made the people in your community wary of you?

What mentor taught you to control your untamed magic, and why are they no longer able to guide you?

You have a deep fear you hide from everyone. What is it, and why does it scare you?

Then work with the GM to generate two starting Experiences for your character.

#### **CONNECTIONS**

Ask your fellow players one of the following questions for their character to answer, or create your own questions.

Why do you trust me so deeply?

What did I do that makes you cautious around me?

Why do we keep our shared past a secret?

## TIER 2: LEVELS 2-4

At level 2, gain an additional Experience at +2 and gain a +1 bonus to your Proficiency.

Choose two options from the list below and mark them.

Gain a +1 bonus to two unmarked characte
traits and mark them.

Permanently gain one Hit Point slot.

Permanently gain one Stress slot.

Permanently gain a +1 bonus to two

Experiences.

Choose an additional domain card of your level or lower from a domain you have access to (up to level 4).

Permanently gain a +1 bonus to your Evasion.

Update your level and adjust your damage thresholds accordingly. Take an additional domain card of your level or lower from a domain you have access to.

Daggerheart © Darrington Press 2025

## TIER 3: LEVELS 5-7

At level 5, gain an additional Experience at +2 and clear all marks on character traits. Then gain a +1 bonus to your Proficiency.

Choose two options from the list below or any from the previous tier and mark them.

Gain a +1 bonus to two unmarked characte traits and mark them.
Gain a +1 bonus to two unmarked characte traits and mark them.

Permanently gain one Hit Point slot.

Permanently gain one Stress slot.

Permanently gain a +1 bonus to two Experiences.

Choose an additional domain card of your level or lower from a domain you have access to (up to level 7).

Permanently gain a +1 bonus to your Evasion.

Take an upgraded subclass card. Then cross out the multiclass option for this tier.

Increase your Proficiency by +1.

Multiclass: Choose an additional class for your character, then cross out an unused "Take an upgraded subclass card" and the other multiclass option on this sheet.

Update your level and adjust your damage thresholds accordingly. Take an additional domain card of your level or lower from a domain you have access to.

## **TIER 4:** LEVELS 8-10

At level 8, gain an additional Experience at +2 and clear all marks on character traits. Then gain a +1 bonus to your Proficiency.

Choose two options from the list below or any from the previous tier and mark them.

Gain a +1 bonus to two unmarked character
traits and mark them.

Permanently gain one Hit Point slot.

Perma	nently g	ain d	one Stre	ss slot	
· -					

Permanently gain a +1 bonus to two Experiences.

Choose an additional domain card of your level or lower from a domain you have

Permanently gain a +1 bonus to your Evasion.

Take an upgraded subclass card. Then
 cross out the multiclass ontion for this tier

Increase your Proficiency by +1.

Multiclass: Choose an additional class for your character, then cross out an unused "Take an upgraded subclass card" and the
other multiclass option on this sheet.



NAME HERITAGE

SUBCLASS





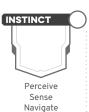




Maneuver







**ACTIVE WEAPONS** 

**PRONOUNS** 



Deceive



Comprehend

DAMAGE & HEALTH

Add your current level to your damage thresholds.

MINOR DAMAGE Mark 1 HP











Spend a Hope to use an experience or help an ally.



**No Mercy: Spend 3 Hope** to gain a +1 bonus to your attack rolls until your next rest.

## **EXPERIENCE**

## GOLD

HANDFULS







## **CLASS FEATURE**

## ATTACK OF OPPORTUNITY

When an adversary within Melee range attempts to leave that range, make a reaction roll using a trait of your choice against their Difficulty. Choose one effect on a success, or two if you critically succeed:

- They can't move from where they are.
- You deal damage to them equal to your primary weapon's damage.
- You move with them.

#### **COMBAT TRAINING**

You ignore burden when equipping weapons. When you deal physical damage, you gain a bonus to your damage roll equal to your level.

	PROFICIENCY (	00/
PRIMARY		
NAME	TRAIT & RANGE	DAMAGE DICE & TYPE
FEATURE		
ECONDARY		
		•
NAME	TRAIT & RANGE	DAMAGE DICE & TYPE
FEATURE		
	ACTIVE ARMOR	<b>—</b>
NAME	BASE THRE	SHOLDS BASE SCORE
FEATURE		

	INVENTOR	RY		
INVENTORY WEAPON			☐ PRIMARY	SECONDAR
			**************************************	_
NAME	TRAIT & RANGE		DAMAGE	DICE & TYPE
FEATURE				
INVENTORY WEAPON			PRIMARY	SECONDAR
			9 9 9 8	
NAME	TRAIT & RANGE		DAMAGE	DICE & TYPE
FEATURE				

As a warrior, you run into battle without hestation or caution, knowing you can strike down whatever enemy stands in your path.

#### SUGGESTED TRAITS

+2 Agility, +1 Strength, 0 Finesse, +1 Instinct, -1 Presence, 0 Knowledge

#### **SUGGESTED PRIMARY WEAPON**

Longsword - Agility Melee - d8+3 phy - Two-Handed

#### SUGGESTED ARMOR

Chainmail Armor - Thresholds 7/15 - Score 4 Heavy: -1 to Evasion

#### **INVENTORY**

#### TAKE:

a torch, 50 feet of rope, basic supplies, and a handful of gold

#### THEN CHOOSE BETWEEN:

a Minor Health Potion **OR** a Minor Stamina Potion

#### AND EITHER:

the drawing of a lover **OR** a sharpening stone

#### **CHARACTER DESCRIPTION**

Choose one (or more) from each line, or write your own description.

**Clothes that are:** bold, patched, reinforced, royal, sleek, sparing, weathered

**Eyes like:** carnations, earth, endless ocean, fire, ivy, lilacs, night, seafoam, winter

**Body that's:** broad, carved, curvy, lanky, rotund, short, stocky, tall, thin, tiny, toned

**Skin the color of:** ashes, clover, falling snow, fine sand, obsidian, rose, sapphire, wisteria

**Attitude like:** a bull, a dedicated soldier, a gladiator, a hero, a hired hand

#### **BACKGROUND QUESTIONS**

Answer any of the following background questions. You can also create your own questions.

Who taught you to fight, and why did they stay behind when you left home?

Somebody defeated you in battle years ago and left you to die. Who was it, and how did they betray you?

What legendary place have you always wanted to visit, and why is it so special?

Then work with the GM to generate two starting Experiences for your character.

#### CONNECTIONS

Ask your fellow players one of the following questions for their character to answer, or create your own questions.

We knew each other long before this party came together. How?

What mundane task do you usually help me with off the battlefield?

What fear am I helping you overcome?

## TIER 2: LEVELS 2-4

At level 2, gain an additional Experience at +2 and gain a +1 bonus to your Proficiency.

Choose two options from the list below and mark them.

Gain a +1 bonus to two unmarked character
 traits and mark them.

Permanently gain one Hit Point slot.

Permanently gain one Stress slot.

Permanently gain a +1 bonus to two

Experiences.

Choose an additional domain card of your level or lower from a domain you have access to (up to level 4).

Permanently gain a +1 bonus to your Evasion.

Update your level and adjust your damage thresholds accordingly. Take an additional domain card of your level or lower from a domain you have access to.

Daggerheart © Darrington Press 2025

## TIER 3: LEVELS 5-7

At level 5, gain an additional Experience at +2 and clear all marks on character traits. Then gain a +1 bonus to your Proficiency.

Choose two options from the list below or any from the previous tier and mark them.

Gain a +1 bonus to two unmarked character
 traits and mark them.

Permanently gain one Hit Point slot.
Permanently gain one Stress slot.

Permanently gain a +1 bonus to two Experiences.

Choose an additional domain card of your level or lower from a domain you have access to (up to level 7).

Permanently gain a +1 bonus to your Evasion.

Take an upgraded subclass card. Then cross out the multiclass option for this tier.

Increase your Proficiency by +1.

Multiclass: Choose an additional class for your character, then cross out an unused "Take an upgraded subclass card" and the other multiclass option on this sheet.

Update your level and adjust your damage thresholds accordingly. Take an additional domain card of your level or lower from a domain you have access to.

## **TIER 4:** LEVELS 8-10

At level 8, gain an additional Experience at +2 and clear all marks on character traits. Then gain a +1 bonus to your Proficiency.

Choose two options from the list below or any from the previous tier and mark them.

Ga	in a +1 bonus to two unmarked character
tra	its and mark them.

Permanently gain one Hit Point slot.

Permanently gain one Stress slot.

Permanently gain a +1 bonus to two

Choose an additional domain card of your

level or lower from a domain you have access to.

Permanently gain a +1 bonus to your Evasion.

Take an upgraded subclass card. Then cross out the multiclass option for this tier.

Increase your Proficiency by +1.

Multiclass: Choose an additional class for your character, then cross out an unused "Take an upgraded subclass card" and the other multiclass option on this sheet.



NAME

HERITAGE

**PRONOUNS** 











Maneuver







PROFICIENCY ( ) ( ) ( )





Comprehend

Navigate Deceive **ACTIVE WEAPONS** 

## **DAMAGE & HEALTH**

Add your current level to your damage thresholds.







DAMAGE Mark 3 HP







Spend a Hope to use an experience or help an ally.



Not This Time: Spend 3 Hope to force an adversary within Far range to reroll an attack or damage roll.



## **GOLD**

HANDFULS





#### **CLASS FEATURE**

#### **PRESTIDIGITATION**

You can perform harmless, subtle magical effects at will. For example, you can change an object's color, create a smell, light a candle, cause a tiny object to float, illuminate a room, or repair a small object.

#### **STRANGE PATTERNS**

Choose a number between 1 and 12. When you roll that number on a Duality Die, gain a Hope or clear a Stress. You can change this number when you take a long rest.

PRIMARY		
NAME	TRAIT & RANGE	DAMAGE DICE & TYPI
FEATURE		
ECONDARY		
		0 0 8 0
NAME	TRAIT & RANGE	DAMAGE DICE & TYP
FEATURE		
	ACTIVE ARMOR	
NAME	BASE THRESH	IOLDS BASE SCORE
FEATURE		

	$\bigcirc$	PRIMARY	SECONDAR
:		:	
TRAIT & RANGE	T & RANGE DICE & TYP		DICE & TYPE
	(m) cm)	PRIMARY	SECONDAR
:	~ ~		
TRAIT & RANGE DAMAGE DICE & TYP		DICE & TYPE	
		TRAIT & RANGE	PRIMARY



- -1 Agility, 0 Strength, 0 Finesse,
- +1 Instinct, +1 Presence, +2 Knowledge

#### SUGGESTED PRIMARY WEAPON

Greatstaff - Knowledge Very Far - d6 mag -Two-Handed

**Powerful:** On a successful attack, roll an additional damage die and discard the lowest result.

#### **SUGGESTED ARMOR**

Leather Armor - Thresholds 6/13 - Score 3

#### **INVENTORY**

#### TAKE:

a torch, 50 feet of rope, basic supplies, and a handful of gold

#### THEN CHOOSE BETWEEN:

a Minor Health Potion **OR** a Minor Stamina Potion

#### **AND EITHER:**

a book you're trying to translate **OR** a tiny, harmless elemental pet

## THEN DECIDE WHAT YOU CARRY YOUR SPELLS IN:

large tomes, tarot cards, etc.

#### **CHARACTER DESCRIPTION**

Choose one (or more) from each line, or write your own description.

**Clothes that are:** beautiful, clean, common, flowing, layered, patchwork, tight

**Eyes like:** carnations, earth, endless ocean, fire, ivy, lilacs, night, seafoam, winter

**Body that's:** broad, carved, curvy, lanky, rotund, short, stocky, tall, thin, tiny, toned

**Skin the color of:** ashes, clover, falling snow, fine sand, obsidian, rose, sapphire, wisteria

Attitude like: an eccentric, a librarian, a lit fuse, a philosopher, a professor

## **BACKGROUND QUESTIONS**

Answer any of the following background questions. You can also create your own questions.

What responsibilities did your community once count on you for? How did you let them down?

You've spent your life searching for a book or object of great significance. What is it, and why is it so important to you?

You have a powerful rival. Who are they, and why are you so determined to defeat them?

Then work with the GM to generate two starting Experiences for your character.

#### CONNECTIONS

Ask your fellow players one of the following questions for their character to answer, or create your own questions.

What favor have I asked of you that you're not sure you can fulfill?

What weird hobby or strange fascination do we both share?

What secret about yourself have you entrusted only to me?

## TIER 2: LEVELS 2-4

At level 2, gain an additional Experience at +2 and gain a +1 bonus to your Proficiency.

Choose two options from the list below and mark them.

Gain a +1 bonus to two unmarked character
traits and mark them.

Permanently gain one Hit Point slot.

Permanently gain one Stress slot.

Permanently gain a +1 bonus to two Experiences.

Choose an additional domain card of your level or lower from a domain you have access to (up to level 4).

Permanently gain a +1 bonus to your Evasion.

Update your level and adjust your damage thresholds accordingly. Take an additional domain card of your level or lower from a domain you have access to.

Sales Sales

Daggerheart © Darrington Press 2025

## TIER 3: LEVELS 5-7

At level 5, gain an additional Experience at +2 and clear all marks on character traits. Then gain a +1 bonus to your Proficiency.

Choose two options from the list below or any from the previous tier and mark them.

	ain a +1 bonus to two unmarked character aits and mark them.
--	---

Permanently gain one Hit Point slot.

Permanently gain one Stress slot.

Permanently gain a +1 bonus to two Experiences.

Choose an additional domain card of your level or lower from a domain you have access to (up to level 7).

Permanently gain a +1 bonus to your Evasion.

Take an upgraded subclass card. Then cross out the multiclass option for this tier.

Increase your Proficiency by +1.

Multiclass: Choose an additional class for your character, then cross out an unused "Take an upgraded subclass card" and the other multiclass option on this sheet.

Update your level and adjust your damage thresholds accordingly. Take an additional domain card of your level or lower from a domain you have access to.

## **TIER 4:** LEVELS 8-10

At level 8, gain an additional Experience at +2 and clear all marks on character traits. Then gain a +1 bonus to your Proficiency.

Choose two options from the list below or any from the previous tier and mark them.

Gain a +1 bonus to two unmarked character traits and mark them.
Gain a +1 bonus to two unmarked characte traits and mark them.

Permanently gain one Hit Point slot.

Permanently gain one Stress slot.

Permanently gain a +1 bonus to two

Experiences.

Choose an additional domain card of your level or lower from a domain you have

access to.

Permanently gain a +1 bonus to your Evasion.

Take an upgraded subclass card. Then cross out the multiclass option for this tier.

Increase your Proficiency by +1.

Multiclass: Choose an additional class for your character, then cross out an unused "Take an upgraded subclass card" and the

"Take an upgraded subclass card" and the other multiclass option on this sheet. Update your level and adjust your damage

thresholds accordingly. Take an additional domain card of your level or lower from a domain you have access to.

# **DAGGERHEART**

NAME

HERITAGE

**PRONOUNS** CLASS & SUBCLASS











**PRIMARY** 

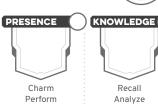
NAME

FEATURE





**ACTIVE WEAPONS** 



Deceive

BASE THRESHOLDS

Recall Analyze Comprehend

BASE SCORE

















CLASS	FEATURE

		*
NAME	TRAIT & RANGE	DAMAGE DICE & TYPE
FEATURE		
ECONDARY		
NAME	TRAIT & RANGE	DAMAGE DICE & TYPE
FEATURE		
	ACTIVE ARMOR	
	:	:

INVENTOR	PΥ		
	<b></b>	☐ PRIMARY	SECONDAR
		0 0 0 0	
TRAIT & RANGE		DAMAGE DICE & TYPE	
		PRIMARY	SECONDAR
	~ ~	*	
TRAIT & RANGE		DAMAGE	DICE & TYPE
	TRAIT & RANGE	TRAIT & RANGE	TRAIT & RANGE DAMAGE